

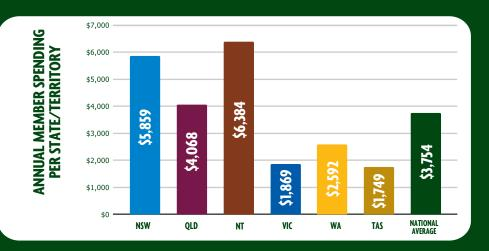
VALUE OF A MEMBER

The income from bowlers

Our national data shows that over the course of a year, an individual playing member will spend an average of

\$3,754 within their bowling club

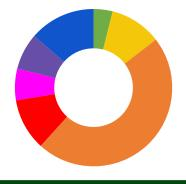




INCOME BREAKDOWN

- 47% Bar Revenue
- 4% Membership Fee Income
- 11% Green Fee Income
- 11% Food Revenue

- 6% Raffles
- 8% Club Tournaments
- 14% Other




150,149 playing members nationally





Feeling lucky?
Your members
certainly are,
contributing \$243
towards raffles
each year

47% of playing member revenue is spent over the bar and bistro



Annual Fees and Green Fees account for just 15% of a playing members' financial contribution



BE CREATIVE

Promoting new initiatives and providing incentives can encourage members and families to spend more time within the club environment

